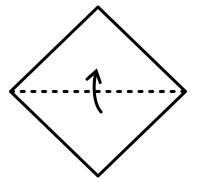
# ORIGAMI CAT

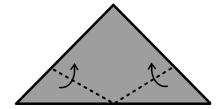
Copyright © 2023 Stanford University, DREME Network. All Rights Reserved.

1



Bring the **BOTTOM CORNER** to the **TOP CORNER** and fold so the **EDGES** touch.

2




Fold both **BOTTOM CORNERS UP** to make the cat's ears.

3



Fold the **TOP CORNER DOWN** to make a **FLAT EDGE** at the **TOP**.

4



Flip it over to show the **OPPOSITE** side and finish your cat by drawing the eyes, nose, and whiskers!

# TALK TIP 💭

### **SHAPES**

What shapes can you find?



### **SQUARE:**

four equal sides and four corners



### **TRIANGLE:**

three sides




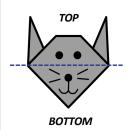
#### KITE:

four sides with two sets of equal sides

# **SYMMETRY**

Are the LEFT and RIGHT SIDES of your cat the same or different?





What about the TOP and BOTTOM?