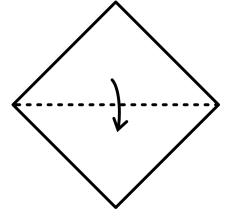
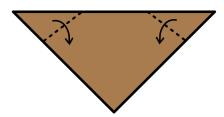
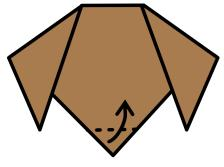
ORIGAMI DOG



Bring the TOP CORNER to the BOTTOM CORNER and fold so the **EDGES** touch.



Fold the TOP two CORNERS DOWN to make the dog's ears.



Make the nose by folding the **BOTTOM CORNER UP.**

TALK TIP \bigcirc

SHAPES

What shapes can you find?




SQUARE:

four equal sides and four corners



TRIANGLE:

How are **TRIANGLES** and **SQUARES** different?



Finish your dog by drawing the eyes and the nose!

Copyright © 2023 Stanford University, DREME Network. All Rights Reserved.